Tropical Journal of Pharmaceutical Research November 2022; 21 (11): 2403-2410 ISSN: 1596-5996 (print); 1596-9827 (electronic) © Pharmacotherapy Group, Faculty of Pharmacy, University of Benin, Benin City, 300001 Nigeria.

> Available online at http://www.tjpr.org http://dx.doi.org/10.4314/tjpr.v21i11.20

### **Original Research Article**

# A network pharmacology-based investigation of the mechanism involved in the anti-gastric cancer effect of *Oldenlandia diffusan*, a traditional Chinese medicine

#### Zhenchi Ma, Peng Zhao\*

Tianjin Cancer Hospital Airport Hospital, No. 99 East 5th Road, Tianjin Airport Economic Zone 300304, Tianjin, China

\*For correspondence: Email: pengtuopa415285192@163.com

Sent for review: 4 August 2022

Revised accepted: 31 October 2022

### Abstract

**Purpose:** To investigate the potential mechanism underlying the anti-gastric cancer (GC) effect of Oldenlandia diffusa using network pharmacology, and to provide scientific guidance for subsequent pharmacological and clinical translational studies.

**Methods:** The potential bioactive compounds in Oldenlandia diffusa and their related targets were obtained through TCMSP online platform. The GeneCards and MalaCards databases were used to search for GC-related disease targets. The targets shared by the two databases were entered into STRING protein interactions online database to obtain the interaction network of potential therapeutic targets. These were further screened for potential core targets through MCODE plugin. Cytoscape 3.2.1 software was used to construct the "component-target-disease" and PPI network, while GO and KEGG enrichment analyses were performed using DAVID v6.8 online software.

**Results:** Seven bioactive components and 180 drug targets were screened in Oldenlandia diffusa, out of which 167 targets were co-activated with GC, and 28 potential core targets were identified. The results of GO function enrichment analysis of the hub targets showed that they were related to gene transcription and expression, cytokine-mediated signaling pathway and inflammation response. The results of KEGG signaling pathway enrichment analysis showed that they were mainly associated with cancer signaling, IL-17-related signaling and TNF signaling pathways.

**Conclusion:** Oldenlandia diffusa exerts its therapeutic effect on GC through multi-component, multitarget and multi-signaling pathways. This finding provides novel evidence for the application of Oldenlandia diffusa in GC treatment.

Keywords: Oldenlandia diffusa, Gastric cancer, Network pharmacology, Bioinformatics, Mechanism of drug action

This is an Open Access article that uses a funding model which does not charge readers or their institutions for access and distributed under the terms of the Creative Commons Attribution License (http://creativecommons.org/licenses/by/4.0) and the Budapest Open Access Initiative (http://www.budapestopenaccessinitiative.org/read), which permit unrestricted use, distribution, and reproduction in any medium, provided the original work is properly credited.

Tropical Journal of Pharmaceutical Research is indexed by Science Citation Index (SciSearch), Scopus, Web of Science, Chemical Abstracts, Embase, Index Copernicus, EBSCO, African Index Medicus, JournalSeek, Journal Citation Reports/Science Edition, Directory of Open Access Journals (DOAJ), African Journal Online, Bioline International, Open-J-Gate and Pharmacy Abstracts

### INTRODUCTION

Gastric cancer (GC) is a frequently seen malignant tumor of the digestive system in China. The incidence of GC is only second to those of

lung cancer, breast cancer, colorectal cancer, and prostate cancer [1,2]. In spite of the rapid advances in methods used for clinical cancer therapy, mortality from GC ranks top three among all cancers, making it a major health

© 2022 The authors. This work is licensed under the Creative Commons Attribution 4.0 International License

issue worldwide [2,3]. Therefore, there is need to evolve novel and efficient therapeutic approaches for GS. Several studies have demonstrated remarkable therapeutic effects of traditional Chinese medicines (TCM) on GC, research thereby increasing interest on identification of anticancer principles from Chinese herbal medicine [4,5].

Oldenlandia diffusa (OD), a member of Rubiaceae family, is a frequently-used TCM in clinical therapy for multiple malignancies such as leukemia, colorectal cancer, liver cancer, ovarian cancer, lung cancer and breast cancer [6-12]. Recent studies have confirmed that OD exerts through suppression antitumor effects of proliferation, angiogenesis and oxidation, as well as enhancement of apoptosis, and regulation of immune response [13-15]. For example, OD extracts induced apoptosis and inhibited growth of breast cancer cells in a mouse model via activation of the p53 signaling pathway and enhancement of macrophage function [16].

In view of the wide application of OD in tumor therapy and its good clinical effects, a systematic and comprehensive correlation amongst drugs, targets and diseases was performed using correlation analysis method of network pharmacology and bioinformatics so as to visualize drua action target network. Furthermore, the anti-GC potential of OD, and the potential mechanisms involved were investigated. This was aimed at providing new research strategies and methods for identifying the pharmacodynamic mechanisms, therapeutic outcomes and potential protein targets for GC.

### EXPERIMENTAL

# Identification of potential bioactive compounds and targets of OD

Traditional Chinese Medicine System Pharmacology Database and Analysis Platform (TCMSP) is a database and visualization platform based on the pharmacology framework of traditional Chinese herbal medicine system. It contains 499 Chinese herbal medicines registered in Chinese Pharmacopoeia, 29384 components, 3311 targets and 837 related diseases. The primary drug components and corresponding protein targets of Oldenlandia diffusa were searched using TCMSP database. The genes corresponding to the protein targets were searched using Uniprot online database, with the species identified as "human" to establish a data set for the subsequent analysis.

# Prediction of potential targets of OD against GC

"Gastric cancer" was used as search item in the GeneCards and MalaCards online database. Data sets of disease-related targets were obtained by merging so as to eliminate repeated processing. Next, the overlapped items were extracted from targets of drug and disease as potential therapeutic targets of OD for GC.

# Gene ontology (GO) and Kyoto Encyclopedia of Genes and Genomes (KEGG) analysis

The GO and KEGG analyses of the potential targets were performed on DAVID Bioinformatics Resources 6.8 online enrichment analysis platform. Then, the enriched data were visualized using OmicShare cloud platform. Values of p < 0.05 were assumed as indicative of statistically significant differences.

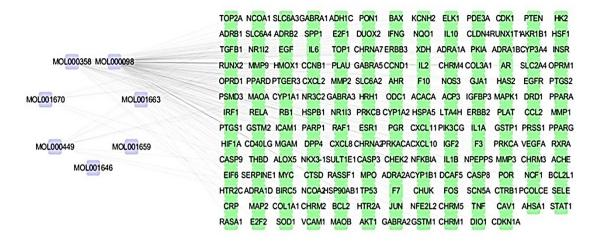
# Protein-protein interaction (PPI) network of the potential targets

Predicted proteins was analyzed to determine protein interaction and visualized using STRING Protein-Protein Interaction Networks Functional Enrichment Analysis Database (Version 11.0). The potential targets were searched using "multiple proteins" and "Homo sapiens" as restrictions, and confidence score at 0.700, and the results obtained were analyzed bv CvtoScape 3.2.1 software for visualization of the PPI network. Then, the core sub-network and modularization were constructed using MCODE plug-in (Degree Cutoff and K-core were set at 5).

### RESULTS

# Potential bioactive compounds from Oldenlandia diffusa and their potential targets

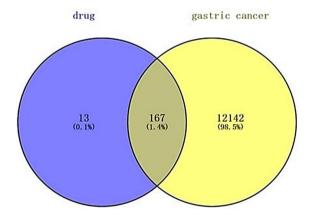
Seven (7) major bioactive compounds of Oldenlandia diffusa were retrieved from TCMSP database usina "Oldenlandia diffusa" as keyword. Compounds with  $DL \ge 0.18$  and  $OB \ge$ 30% were retained as bioactive components. Next, potential target genes of the bioactive compounds were predicted using TCMSP. The results presented 258 potential targets, which were further simplified to 180 items by excluding the repeated targets. Figure 1 shows the correlation network between the potential active compounds from Oldenlandia diffusa and the drug targets.



**Figure 1:** Screening of potential bioactive compounds from *Oldenlandia diffusa* and their potential targets. The correlation between the 7 potential bioactive compounds with potential targets was predicted using TCMSP

## Potential targets of Oldenlandia diffusa against GC

In this study, 12309 targets and 516 targets that corelated with "gastric cancer" were retrieved from GeneCards and MalaCards online database, respectively. A total of 12309 potential targets for GC were obtained after excluding the overlapped ones. Common potential targets of gastric cancer and *Oldenlandia diffusa* were screened by the Venny 2.1.0 platform. The results showed 167 potential anti-GC genes of *Oldenlandia diffusa* (Figure 2). These were subjected to further analysis.



**Figure 2:** Potential targets involved in anti-GC effect of *Oldenlandia diffusa*. The overlapped targets of *Oldenlandia diffusa* and gastric cancer were plotted in Venn diagram

# GO and KEGG enrichments of OD-targeted genes for GC

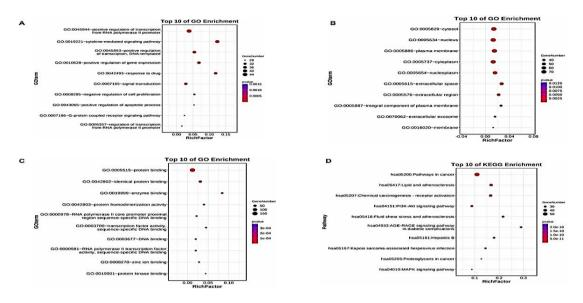
In the next step, GO and KEGG analyses were carried out to study *Oldenlandia diffusa*-regulated biological functions and related molecular mechanisms in GC. Results from GO analysis

revealed that Oldenlandia diffusa-regulated biological processes were focused mainly on gene transcription, signal transduction, cell proliferation, and cell apoptosis (Figure 3 A). The possible cellular components modulated by Oldenlandia diffusa correlated mainly with the cytoplasm, nucleus, and plasma membrane (Figure 3 B). The molecular functional signals comprised binding ability of proteins and enzymes, and protein homodimerization activity (Figure 3 C). Results from KEGG analysis indicated that the Oldenlandia diffusa-targeted genes in GC were enriched in pathways associated with cancer, lipids and atherosclerosis, well chemical as as carcinogenesis-receptor activation, and PI3K-Akt signaling pathways (Figure 3 D).

#### PPI network of the screened potential targets


The 167 predicted targets of anti-GC effect of *Oldenlandia diffusa* were subsequently analyzed using STRING database. After excluding 15 unrelated proteins, the interaction analysis of the 152 potential targets were visualized using Cytoscape 3.2.1 software. The resultant PPI network contained 152 nodes and 2028 lines (Figure 4). The color and of nodes reveal the "degree" of each node, with the bigger sizes and darker colors indicating higher degrees. The lines between nodes indicated the interrelationships of the predicted targets.

Subsequently, the core network was extracted using MCODE plug-in, resulting in a sub-network containing 28 nodes and 316 lines with a MCODE score of 11.704 (Figure 5 and Table 1). Moreover, GO and KEGG analyses of the screened 28 core genes were performed. Ma & Zhao



**Figure 3:** Functional enrichment of *Oldenlandia diffusa*-targeted genes for GC. (A) Top 10 enriched biological processes. (B) Top 10 enriched cellular components. (C) Top 10 enriched biological processes. (B) Top 10 enriched molecular functional signals. (D) Top 10 enriched KEGG signaling pathways

Results from Figure 6 showed that the 28 potential targets were correlated with biological processes such as gene transcription and cytokine-mediated expression, signaling pathway, and inflammatory response (Figure 6 A), as well as cellular components such as extracellular space, transcription factor AP1 complex, and RNA polymerase II transcription factor complex (Figure 6 B). Moreover, the targets were correlated with molecular functional signals involving protein binding, transcription factor binding, and enzyme binding (Figure 6 C). The core genes were mainly enriched in signaling pathways such as pathways in cancer, IL-17 signaling, and TNF signaling (Figure 6 D).



**Figure 4:** PPI network of the 152 potential targets. The PPI network of the screened 152 potential targets was established using Cytoscape 3.2.1 software

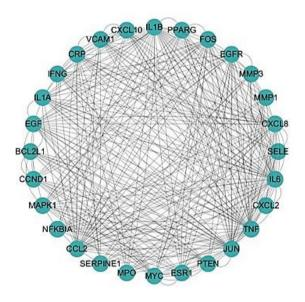
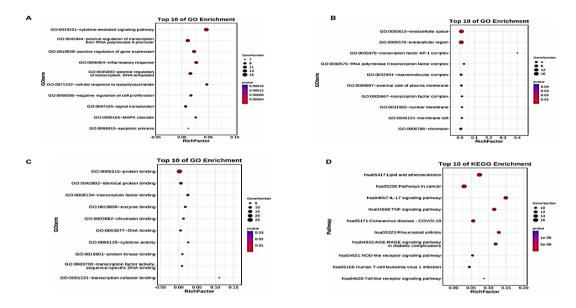


Figure 5: The core sub-network of the predicted targets of *Oldenlandia diffusa* against GC. The core sub-network was established using MCODE plug-in

Table 1: Hub targets in GC screened using MCODE

S/no.	Core target	MCODE score
1	IL6	60.71001628
2	IL1B	46.38077701
3	EGFR	45.3068485
4	FOS	29.4339088
5	IL1A	25.17164021
6	IFNG	24.87987711
7	CRP	24.23930795
8	CXCL10	23.13488433
9	BCL2L1	22.40503322
10	VCAM1	21.23006135

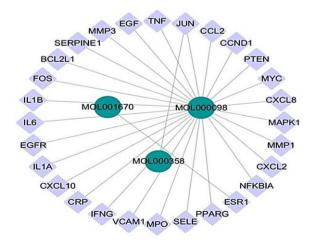
Ma & Zhao



**Figure 6:** Functional enrichment of 28 core targets from the core sub-network. (A) Top 10 enriched biological processes. (B) Top 10 enriched cellular components. (C) Top 10 enriched biological processes. (B) Top 10 enriched molecular functional signals. (D) Top 10 enriched KEGG signaling pathways

# Interaction network of bioactive compounds and key targeted genes in GC

The correlation amongst the predicted bioactive compounds of *Oldenlandia diffusa* and the 28 potential targets obtained from above subnetwork was determined. Results from Figure 7 indicated that the constructed interaction network contains 31 nodes and 29 lines. The circular nodes represent the bioactive compounds of *Oldenlandia diffusa*; the rhombus nodes represent potential targets in GC, while the lines indicate correlation amongst nodes.



**Figure 7:** The interaction network between bioactive compounds and key targeted genes in GC. The circular nodes represent the bioactive compounds of *Oldenlandia diffusa*, while the rhombus nodes represent potential targets in GC

The more connecting lines between nodes indicate the more important roles they play in the

network. Thus, the corresponding components or targets may be key components or promising therapeutic targets of *Oldenlandia diffusa* for GC treatment. Moreover, the constructed network suggests that among the bioactive compounds of *Oldenlandia diffusa*, MOL000098 (quercetin) and MOL000358 ( $\beta$ -sitosterol) are the most important monomer components in terms of effect on GC.

### DISCUSSION

In recent years, network pharmacology has become a popular and efficient method used for analyzing the connection amongst the bioactive compounds of TCM, targets and diseases, thereby elucidating the pharmacological properties of medicinal plants using multi-level network model, as well as identifying the bioactive components and their potential mechanisms [17-20]. In this work, network pharmacology was adopted to preliminarily explore the key components, core targets and related biological signaling pathways involved in the anti-GC potential of the herbal medicine Oldenlandia diffusa.

In the analysis of interaction network, quercetin and  $\beta$ -sitosterol were identified as the major potential bioactive components involved in the anti-GC function of *Oldenlandia diffusa*. Studies have demonstrated the good antitumor effects of quercetin and  $\beta$  -sitosterol on several cancers. For example, Garcia *et al.* [21] reported that quercetin in foods significantly decreased the incidence of GC.  $\beta$ -Sitosterol has also been shown to suppress the growth of breast cancer, colon cancer, as well as prostate cancer [22-24].

*Trop J Pharm Res, November 2022; 21(11): 2407* 

The results from PPI network analysis revealed the core targets involved in the anti-GC potential of Oldenlandia diffusa. These targets were IL-6, IL-1β, EGFR, proto-oncogene C-fos (Fos) and IL-1α, most of which are inflammatory factors. In normal healthy state, these cytokines maintain intracellular homeostasis, whereas upon inflammation and impairment of homeostasis, mutations occur in the cytokines, leading to pathological and physiological changes in the stomach, which further promote or prevent GC [25,26]. IL-1ß exhibits various biological functions such as mediating inflammatory response. inducing epigenetic changes in genes, promoting angiogenesis. and inhibitina aastric acid production; gastric acid secretion is a major cause of chronic atrophic gastritis [27-29]. Interleukin-1 $\beta$  (IL-1 $\beta$ ) is secreted by multiple cell types such as epithelial cells, tumor cells, macrophages and monocytes, and it mediates inflammatory response and enhances the occurrence, invasion, and immunosuppression of tumors [30,31].

Results from GO analysis demonstrated that the 167 potential anti-GC targets of Oldenlandia diffusa were involved in gene transcription, gene expression, signal transduction, cell proliferation, and cell apoptosis. Further biological process analysis of 28 potential target genes in the core sub-network of PPI demonstrated that these targets were correlated with gene transcription and expression, cytokine-mediated signaling pathway. inflammatory response. cell proliferation and apoptosis, and MAPK cascade. The KEGG enrichment analysis of the 167 potential targets involved in the anti-GC effect of Oldenlandia diffusa revealed that these targets may participate in cancer-related signaling pathway, activation of chemical carcinogenic factor receptors, PI3K-Akt pathway, and MAPK pathway. Furthermore, the screened 28 potential targets in the core sub-network of PPI were closely associated with cancer-related signaling pathways, TNF pathway, and IL-17 pathway.

### CONCLUSION

Taken together, the results obtained in this study suggest that the mechanism involved in the anti-GC effects of *Oldenlandia diffusa* may be correlated with pathological processes such as resistance to cell apoptosis, abnormal cell cycle, cell differentiation and proliferation, cell migration and invasion, and angiogenesis, and their associated signaling pathways. These findings provide a scientific basis for further clinical translational research on the anticancer potential of *Oldenlandia diffusa* with respect to GC.

### DECLARATIONS

#### Acknowledgements

None provided.

#### Funding

None provided.

#### Ethical approval

None provided.

#### Availability of data and materials

The datasets used and/or analyzed during the current study are available from the corresponding author on reasonable request.

#### **Conflict of Interest**

No conflict of interest associated with this work.

#### **Contribution of Authors**

The authors declare that this work was done by the authors named in this article and all liabilities pertaining to claims relating to the content of this article will be borne by them.

#### **Open Access**

This is an Open Access article that uses a funding model which does not charge readers or their institutions for access and distributed under the terms of the Creative Commons Attribution License (http://creativecommons.org/licenses/by/ 4.0) and the Budapest Open Access Initiative (http://www.budapestopenaccessinitiative.org/rea d), which permit unrestricted use, distribution, and reproduction in any medium, provided the original work is properly credited.

#### REFERENCES

- E.C. Smyth, M. Nilsson, H.I. Grabsch, N.C. van Grieken, F. Lordick. Gastric cancer. Lancet 2020 396(10251): 635-648.
- 2. A.P. Thrift, H.B. El-Serag. Burden of Gastric Cancer. Clin Gastroenterol Hepatol 2020; 18(3): 534-542.
- R.E. Sexton, M.N. Al Hallak, M. Diab, A.S. Azmi. Gastric cancer: a comprehensive review of current and future treatment strategies. Cancer Metastasis Rev 2020; 39(4): 1179-1203.
- 4. P. Jin, X. Ji, W. Kang, Y. Li, H. Liu, F. Ma, S. Ma, H. Hu, W. Li, Y. Tian. Artificial intelligence in gastric cancer: a

*Trop J Pharm Res, November 2022; 21(11): 2408* 

systematic review. J Cancer Res Clin Oncol 146(9): 2339-2350.

- X. Pan, H. Tao, M. Nie, Y. Liu, P. Huang, S. Liu, W. Sun, J. Wu, T. Ma, A. Dai, J. Lu, B. Liu, X. Zou, Q. Sun, A clinical study of traditional Chinese medicine prolonging the survival of advanced gastric cancer patients by regulating the immunosuppressive cell population: A study protocol for a multicenter, randomized controlled trail, Medicine (Baltimore) 2020; 99(16): e19757.
- T.W. Chung, H. Choi, J.M. Lee, S.H. Ha, C.H. Kwak, F. Abekura, J.Y. Park, Y.C. Chang, K.T. Ha, S.H. Cho, H.W. Chang, Y.C. Lee, C.H. Kim, Oldenlandia diffusa suppresses metastatic potential through inhibiting matrix metalloproteinase-9 and intercellular adhesion molecule-1 expression via p38 and ERK1/2 MAPK pathways and induces apoptosis in human breast cancer MCF-7 cells. J Ethnopharmacol 2017: 195: 309-317.
- Y. Lv, Y. Wang, Chemical constituents from Oldenlandia diffusa and their cytotoxic effects on human cancer cell lines. Nat Prod Res 2021; 1-7.
- Y.Y. Sunwoo, J.H. Lee, H.Y. Jung, Y.J. Jung, M.S. Park, Y.A. Chung, L.S. Maeng, Y.M. Han, H.S. Shin, J. Lee, S.I. Park. Oldenlandia diffusa Promotes Antiproliferative and Apoptotic Effects in a Rat Hepatocellular Carcinoma with Liver Cirrhosis. Evid Based Complement Alternat Med 2015; 501508.
- B.Y. Wong, B.H. Lau, T.Y. Jia, C.P. Wan, Oldenlandia diffusa and Scutellaria barbata augment macrophage oxidative burst and inhibit tumor growth. Cancer Biother Radiopharmaceut 1996; 11(1): 51-56.
- S. Willimott, J. Barker, L.A. Jones, E.I. Opara, Apoptotic effect of Oldenlandia diffusa on the leukaemic cell line HL60 and human lymphocytes. J Ethnopharmacol 2007; 114(3): 290-299.
- P.W. Yang, T.T. Chen, W.X. Zhao, G.W. Liu, X.J. Feng, S.M. Wang, Y.C. Pan, Q. Wang, S.H. Zhang, Scutellaria barbata D.Don and Oldenlandia diffusa (Willd.) Roxb crude extracts inhibit hepatitis-B-virus-associated hepatocellular carcinoma growth through regulating circRNA expression. J Ethnopharmacol 2021; 275: 114110.
- F. Pu, F. Chen, S. Lin, S. Chen, Z. Zhang, B. Wang, Z. Shao, The synergistic anticancer effect of cisplatin combined with Oldenlandia diffusa in osteosarcoma MG-63 cell line in vitro. Onco Targets Ther 2016; 9: 255-263.
- D. Bonofiglio, C. Giordano, F. De Amicis, M. Lanzino, S. Ando, Natural Products as Promising Antitumoral Agents in Breast Cancer: Mechanisms of Action and Molecular Targets. Mini Rev Medicin Chem 2016; 16(8): 596-604.
- 14. Z. Liang, M. He, W. Fong, Z. Jiang, Z. Zhao, A comparable, chemical and pharmacological analysis of the traditional Chinese medicinal herbs Oldenlandia diffusa and O. corymbosa and a new valuation of their biological potential. Phytomedicine 2008: 15(4): 259-267.

- 15. H. Lee, H.J. Lee, I.J. Bae, J.J. Kim, S.H. Kim, Inhibition of STAT3/VEGF/CDK2 axis signaling is critically involved in the antiangiogenic and apoptotic effects of arsenic herbal mixture PROS in non-small lung cancer cells. Oncotarget 2017; 8(60): 101771-101783.
- 16. G. Gu, I. Barone, L. Gelsomino, C. Giordano, D. Bonofiglio, G. Statti, F. Menichini, S. Catalano, S. Andò, Oldenlandia diffusa extracts exert antiproliferative and apoptotic effects on human breast cancer cells through ERα/Sp1-mediated p53 activation. J Cell Physiol 2012: 227(10): 3363-3372.
- X. Wang, Z.Y. Wang, J.H. Zheng, S. Li, TCM network pharmacology: A new trend towards combining computational, experimental and clinical approaches. Chin J Nat Med 2021; 19(1): 1-11.
- R. Zhang, X. Zhu, H. Bai, K. Ning, Network Pharmacology Databases for Traditional Chinese Medicine: Review and Assessment. Front Pharmacol 2019; 10: 123.
- L. Zhang, L. Han, X. Wang, Y. Wei, J. Zheng, L. Zhao, X. Tong. Exploring the mechanisms underlying the therapeutic effect of Salvia miltiorrhiza in diabetic nephropathy using network pharmacology and molecular docking, Biosci Rep 2021: 41(6): BSR20203520.
- C. Nogales, Z.M. Mamdouh, M. List, C. Kiel, A.I. Casas, H. Schmidt, Network pharmacology: curing causal mechanisms instead of treating symptoms. Trends Pharmacol Sci 2022; 43(2): 136-150.
- R. Garcia-Closas, C.A. Gonzalez, A. Agudo, E. Riboli, Intake of specific carotenoids and flavonoids and the risk of gastric cancer in Spain. Cancer Causes Control 1999; 10(1): 71-75.
- 22. A.B. Awad, Y. Gan, C.S. Fink, Effect of beta-sitosterol, a plant sterol, on growth, protein phosphatase 2A, and phospholipase D in LNCaP cells. Nutr Cance 2000; 36(1): 74-78.
- 23. A.B. Awad, A. Downie, C.S. Fink, U. Kim, Dietary phytosterol inhibits the growth and metastasis of MDA-MB-231 human breast cancer cells grown in SCID mice. Anticancer Res 2000; 20(2A): 821-824.
- 24. A.B. Awad, C.S. Fink, H. Williams, U. Kim, In vitro and in vivo (SCID mice) effects of phytosterols on the growth and dissemination of human prostate cancer PC-3 cells. Eur J Cancer Prev 2001; 10(6): 507-513.
- J. Zhai, J. Shen, G. Xie, J. Wu, M. He, L. Gao, Y. Zhang, X. Yao, L. Shen, Cancer-associated fibroblasts-derived IL-8 mediates resistance to cisplatin in human gastric cancer. Cancer Lett 2019; 454: 37-43.
- W.J. Chang, Y. Du, X. Zhao, L.Y. Ma, G.W. Cao, Inflammation-related factors predicting prognosis of gastric cancer. World J Gastroenterol 2014; 20(16): 4586-4596.
- H. Tsujimoto, S. Ono, T. Ichikura, Y. Matsumoto, J. Yamamoto, K. Hase, Roles of inflammatory cytokines in the progression of gastric cancer: friends or foes? Gastric Cancer 2010; 13(4); 212-221.

Trop J Pharm Res, November 2022; 21(11): 2409

- 28. A. Yu, Y. Wang, Y. Bian, L. Chen, J. Guo, W. Shen, D. Chen, S. Liu, X. Sun, IL-1β promotes the nuclear translocation of S100A4 protein in gastric cancer cells MGC803 and the cell's stem-like properties through PI3K pathway. J Cell Biochem 2018; 119(10): 8163-8173.
- B.S. He, Y.Q. Pan, Y.F. Xu, C. Zhu, L.L. Qu, S.K. Wang, Polymorphisms in interleukin-1B (IL-1B) and interleukin 1 receptor antagonist (IL-1RN) genes associate with gastric cancer risk in the Chinese population. Dig Dis Sci 2011; 56(7): 2017-2023.
- Y. Carmi, S. Dotan, P. Rider, I. Kaplanov, M.R. White, R. Baron, S. Abutbul, M. Huszar, C.A. Dinarello, R.N. Apte, E. Voronov, The role of IL-1beta in the early tumor cellinduced angiogenic response. J Immunol 2013;190(7): 3500-3509.
- 31. Li, N., Liu, K., Yu, M., Li, S., Liu, M., Cai, W., & Tian, A. (2022). Systematic elucidation of the traditional Chinese medicine prescription Danxiong particles via network pharmacology and molecular docking. Trop J Pharm Res 2022; 21(5): 981-987.